Note: Key data/information in this sample page is hidden, while in the report it is not.

Table 5-2 Capacity and output of B.subtilis TK technical producers in China, as of Apr. 2011, Capacity t/a, Output t

No.	Abbreviation	Status	Capacity, 2011	Capacity, 2010	Capacity, 2009	Output, 2010	Output, 2009	Output, 2008
1	Pucheng Green Shell	Active	×××	×××	XXX	XXX	XXX	XXX
2	XXX	Active	1,000	×××	XXX	XXX	XXX	XXX
3	XXX	Active	XXX	XXX	XXX	300	XXX	XXX
4	XXX	Active	XXX	XXX	XXX	XXX	XXX	60
	Total	1	ххх	ххх	ххх	ххх	XXX	610

Figure 6-1 Price of 95% B.subtilis TK, 2005-2010

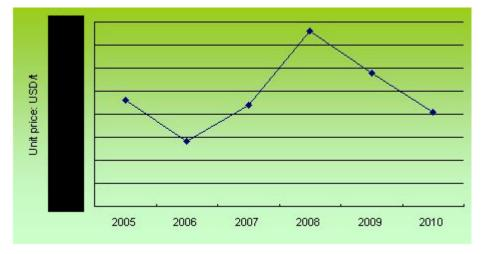
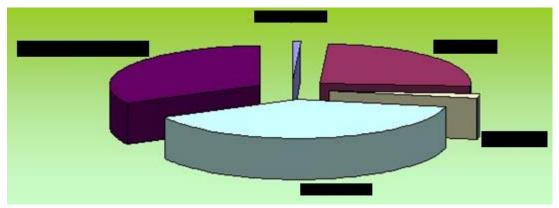


Figure 8-1 Consumption structure of B.subtilis calculated by AI in agriculture, 2010



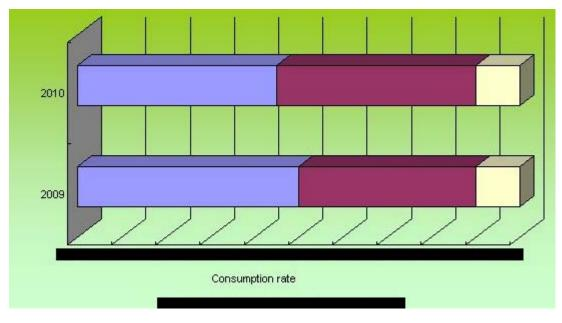


Figure 8-2 Consumption structure of B.subtilis calculated by AI in China, 2009-2010

Figure 9-1 Forecast on output of B.subtilis TK in China, 2011-2015

